
Magical DIY Crafts Inspired By Harry Potter, Fantastic Beasts, and The Lord Of The Rings

Are you a fan of Harry Potter, Fantastic Beasts, and The Lord Of The Rings? If so, then you're going to love these magical DIY crafts! In this article, we'll show you how to make a variety of crafts inspired by these beloved franchises, from wands to potions to jewelry. So get ready to channel your inner witch or wizard and create some truly enchanting crafts.



The Wizard's Craftbook: Magical DIY Crafts Inspired by Harry Potter, Fantastic Beasts, The Lord of the Rings, The Wizard of Oz, and More! by Andrea Wcislek

★★★★★ 4.6 out of 5
Language : English
File size : 104131 KB
Text-to-Speech : Enabled
Screen Reader : Supported
Enhanced typesetting : Enabled
Print length : 69 pages



Harry Potter Crafts

Harry Potter Wand

This is a classic Harry Potter craft that is perfect for any fan of the series. To make your own wand, you will need a stick, a hot glue gun, and some paint. First, glue the stick to the hot glue gun. Then, paint the

wand with your desired colors. You can also add some details, such as runes or symbols, to make your wand unique.

Golden Snitch

The Golden Snitch is a magical object that is used in the game of Quidditch. To make your own Golden Snitch, you will need a ping-pong ball, some gold paint, and some feathers. First, paint the ping-pong ball gold. Then, glue the feathers to the ping-pong ball. You can also add some details, such as wings or a tail, to make your Golden Snitch look more realistic.

Potion Bottles

Potions are an important part of the Harry Potter world. To make your own potion bottles, you will need some small glass bottles, some food coloring, and some glitter. First, fill the glass bottles with water. Then, add a few drops of food coloring to each bottle. You can also add some glitter to make your potions look more magical. Finally, seal the bottles with a cork or a lid.

Fantastic Beasts Crafts

Niffler

Nifflers are magical creatures that are known for their love of shiny objects. To make your own Niffler, you will need a felt, some stuffing, and some sequins. First, cut out two pieces of felt in the shape of a Niffler's body. Then, sew the two pieces of felt together, leaving a small opening at the top. Stuff the Niffler with stuffing. Then, sew the opening

closed. Finally, glue some sequins to the Niffler's body to give it a shiny appearance.

Bowtruckle

Bowtruckles are magical creatures that are known for their ability to protect trees. To make your own Bowtruckle, you will need a stick, some moss, and some googly eyes. First, glue the moss to the stick. Then, glue the googly eyes to the moss. Finally, bend the stick to create the Bowtruckle's arms and legs.

Thunderbird

Thunderbirds are magical creatures that are known for their ability to control the weather. To make your own Thunderbird, you will need a paper plate, some paint, and some feathers. First, paint the paper plate blue. Then, glue the feathers to the paper plate. Finally, add some details, such as a beak and eyes, to make your Thunderbird look more realistic.

The Lord Of The Rings Crafts

One Ring

The One Ring is the most powerful object in Middle-earth. To make your own One Ring, you will need a ring, some black paint, and some gold paint. First, paint the ring black. Then, paint a thin line of gold paint around the edge of the ring. Finally, add some details, such as runes or symbols, to make your One Ring look more authentic.

Elven Cloak

Elven cloaks are magical garments that are worn by the elves of Middle-earth. To make your own Elven cloak, you will need a piece of fabric, some thread, and some needle. First, cut the fabric into a rectangle. Then, sew the two long sides of the rectangle together. Finally, sew the two short sides of the rectangle together, leaving a small opening for the head.

Orc Mask

Orcs are the evil creatures that serve Sauron. To make your own Orc mask, you will need a paper bag, some paint, and some markers. First, paint the paper bag green. Then, draw on some orc features, such as tusks, warts, and scars. Finally, cut out some holes for the eyes and mouth.


We hope you enjoy these magical DIY crafts! Be sure to share your creations with us on social media.



The Wizard's Craftbook: Magical DIY Crafts Inspired by Harry Potter, Fantastic Beasts, The Lord of the Rings, The Wizard of Oz, and More! by Andrea Wcislek


★★★★★ 4.6 out of 5
Language : English
File size : 104131 KB
Text-to-Speech : Enabled
Screen Reader : Supported
Enhanced typesetting : Enabled
Print length : 69 pages





Unveiling Hidden Crete: A Comprehensive Review of Richard Clark's Notebook

In the tapestry of travel literature, Richard Clark's 'Hidden Crete Notebook' stands as a vibrant thread, inviting readers to unravel the enigmatic beauty of the Greek...



New Addition Subtraction Games Flashcards For Ages Year

Looking for a fun and educational way to help your child learn addition and subtraction? Check out our new addition subtraction games flashcards...